



Welcome Home



#### Beauty

HGI Entry Systems will add an element of beauty which will be enjoyed by you, the homeowner, as well as every visitor who comes to your door. Lovely stained and painted finishes will highlight the myriad of decorative glass and unique hardware options. Your new front door will add charm, curb appeal and value to your home.

#### Strength

All HGI Steel Entry Systems are built using an all-steel construction 22 gauge door which is 33% heavier than competitors doors for security and durability. All HGI FiberStar Entry Doors are constructed with state-of-the-art technology. Laminated composite rails and high impact skins yield outstanding strength and durability.

#### Safety

The safety of your home and family is always first. HGI doors offer such features as an 18 gauge steel frame, deadbolt security plates, high-security six pin locks, and laminated safety glass. Our steel edge door has over ten times the strength of a wood edge door to protect against forced entry.

#### Energy Savings

HGI doors will insulate better than many walls with a R rating of 15.1. In layman's terms, our door is the best in the industry at keeping the inside in and the outside out. Windows and doors represent the biggest energy loss in most homes. Allow a beautiful HGI door to save you money.

#### HGI 101: How To Build A Door

You are four easy steps away from a new entranceway for your home.



Select a HOME GUARD® door style from the 26 unique families of glass and doors styles.



Choose from our twenty decorator colors or seven hand applied stain finishes for the inside and outside of your new entry door.



Select a knob, lever or handleset (even keyless!) from the many styles and finishes offered to compliment your door.



4

Add functionality with a peepsite, knocker, kickplate or mailslot. Add strength and beauty with our exclusive HGI Cladwrap or Timberframe door frame options.



## Lifetime & Beyond Warranty

Like the Amish artisans that live and work near the Home Guard factory in Grabill, Indiana, we too craft each door one at a time. We are proud to offer a Lifetime & Beyond Limited Warranty on All Home Guard Entry Doors. Our exclusive transferable warranty gives peace-of-mind protection against warping, delamination and twisting of door

slab for as long as you own the door...and beyond. Please see our Warranty Card for details.

#### **Table of Contents**

Introducing HGI/Where to Begin	2
Ironwood Steel Door Features	3
FiberStar Fiberglass Door Features	4
Mountain Lake/Roundtop Doors	5
Signature Serie: Door Styles	6
Signature Series: Stains/Grains	7
Signature Series: Craftsman/Plank.	8
Signature Series: Specialty Doors	9
Cadence Collection	10
Nouveau Collection	10
Mimosa Collection	11
Paris Collection	11
Heirlooms Collection	12
Windsor Collection	12

Radiant Hues Collection13
Majestic Collection13
Madison Collection14
Veranda Collection14
Grace Collection15
Manhattan Collection15
Mohave Collection16
Bellflower Collection16
Private Lites Collection14
Lasting Impressions Collection17
Greenfield Collection18
Expressions Collection18
Topaz Collection19
Entropy Collection19

Savannah Patio Doors	20
Blinds Collection	20
French Doors	21
American Homes Series	22
Cladwrap Aluminum Cladding	23
Burglar Guard Home Viewer	23
Timberframe Composite Jambs	23
BurglarGuard Strike	23
Color & Stain Options	24
Emtek Hardware	25
Patio Doors	25
Schlage/KwikSet Hardware	26
Specialty Hardware	27
Additional HGI Products	28



# Steel Door Features

HOME GUARD® IronWood Paintable Smooth Steel and Stainable Steel Doors are the ultimate in home security, beauty, longterm value and longevity. Increased energy savings, safety, home value, curb appeal, a rock-solid warranty - there are a multitude of reasons to upgrade today to a Home Guard door.





Home Guard entry doors\* are Energy Star approved and meet strict energy efficiency guidelines set by the EPA and US Department of Energy.



HOME GUARD's Exclusive Timberframe® all-composite frame offers all the beauty of wood with none of the headaches. Completely maintenance and worry free, the Timberframe® will not warp, rot, mold or wick water and can be stained to match all HGI door stains. Timberframe® is an option on most HOME GUARD doors.



Magnetic Weatherstripping utilizes refrigerator technology to provide a durable, tight seal to provide year round comfort and energy efficiency.



All doors feature steel edge construction and are fully insulated with an inner core of environmentally friendly polyurethane foam and offer a superior R-factor of 15.1 for the ultimate in energy conservation. Our steel doors are wood-free and will not swell, split, twist, warp or rot like other steel doors with wood rails and lock block.



The door bottom weather-strip slides off and on for easy replacement and forms a weather-tight seal to the threshold. The result is a superior seal that keeps the inside in and the outside out.



Our exclusive steel "L" frame provides the next measure of security adding strength to your entrance. This crucial element is available on all HGI replacement doors and our adjustable strike plate makes installation easy on every door upgrade.



The unequaled security of steel - A wood edge steel door (left) cracked under the force of one hit of a 100 lb. test weight. Steel edge doors (right) did not force open after seven hits of a 100 lb. test weight.



HOME GUARD's exclusive, patented Adjustable Hinge Plate System adjusts up or down and in or out for a tighter weatherseal against the elements and added energy savings.



Hardware finish matched Ball-Bearing Hinges are standard on all doors and offer the ultimate in smooth operation. Individual ball bearings insure years of quiet, trouble-free use.



Duraframe Jambs are the standard wood frame on all HGI doors and are constructed using an Alaskan Cypress base which repels water prevents the wood from wicking and rotting.



HGI's full 4" X 10" Composite Lock Block has more screw holding power than wood. Injection molded for uniform size, there is no distortion of the door skin typically found with wood lock blocks.

<sup>\*</sup> Certain door styles do not qualify due to glass options.



#### Fiberglass Door Features

Home Guard FiberStar™ Fiberglass Doors are beautifully designed with patented Hydroshield™ technology.

This revolutionary system ensures that water is repelled from the perimeter of the door to eliminate twisting or warping.



Deep detailed embossments create a real wood door look without the maintenance and headaches of real wood.



Fiberglass doors are available in both a smooth skin and a woodgrain texture. These doors can be painted in any of our twenty decorator colors or hand-stained in your choice of our seven Ironwood stains.



Special exterior rails are used on the perimeter to shut out moisture from all FiberStar doors. Patented Hydroshield technology insures against warping, twisting, rotting or splitting...clearly setting our fiberglass doors apart from all the others.



HGI's exclusive Timberframe® all-composite frame offers all the beauty of wood with none of the headaches. Completely maintenance and worry free, the Timberframe® will not warp, rot, mold or wick water and can be stained to match all HGI door stains. Timberframe® is an option on most HGI doors.



The door bottom weather-strip slides off and on for easy replacement and forms a weather-tight seal to the threshold. The result is a superior seal that keeps the inside in and the outside out.



Ball-bearing hinges are standard on all doors and are available in 5 color choices. Individual ball bearings ensure years of quiet, trouble-free use and provide the ultimate in smooth operation.



Duraframe Jambs are the standard wood frame on all HGI doors and are constructed using an Alaskan Cypress base which repels water prevents the wood from wicking and rotting.





Deep Grain & Authentic Detail

**Architecturally Correct** 

Polyurethane Core

**Engineered Composite Bottom Rail** 

Optional Dark Bronze Sill

Optional Low-Profile, Handicapped Sill Available



### Environmentally Sound Polyurethane Foam Core


While some other fiberglass door manufacturers still use HCFC-free foam, we are proud to offer a truly "green" door which is completely CFC-free in compliance with the U.S. environmental standards to prevent destruction to the Earth's ozone layer.

The advanced polyurethane core used in our doors also enhances the door's soundproofing capabilities and provides insulation properties six times

greater than wood.



These unique styles from our Mountain Lake" fiberglass entry door collection will offer beauty, energy efficiency and easy operation for decades to come. Mountain Lake offers all of the beauty of natural wood, with none of the headaches.



The Castile entry system is shown above in the mahogany grain. Other Mountain Lake doors pictured are available and shown in oak grain. See your HGI representative for complete details and options.



FGOHM-19 HEIRLOOM



FGOWSR-19 WINDSOR



FGORA-19 RADIANT HUES



CA-19 SOLID DOOR



CABRO-19 BRENTWOOD



CABROSL-19



CAFBL-19 CAFBLSL-19 FOUNTAINBLEAU

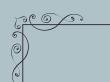
Roundtop Entry Doors



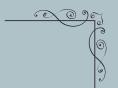
- 22 Gauge Steel
- Factory Steel Cap
- Replacement Frame or Timberframe®
   New Construction
- Beautiful renovations
- Wood grains to replace Wood doors
- Archtops are also available



HGI is proud to be one of a handful of manufacturers who have perfected the art of producing high quality roundtop and archtop entry doors. These beaufiful and unique doors are made from 22 gauge steel and include a factory-installed steel cap. The HGI Roundtop door can be ordered as a replacement frame unit or as a Timeberframe new construction unit. Our roundtops make a perfect, energy saving replacement for antiquated wood doors. Available in 20 baked-on color options or 7 beautiful woodgrain hand-stained finishes, these doors exude charisma and rustic charm, while maintaing modern operation, longevity and energy efficiency.



# **Signature Serve** Door Styles & Hvailable Wood Grains



6 Panel

8 Panel Center Arch

2 Panel



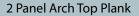
Cherry, Oak or Mahogany



Cherry Only



**Cherry Only** 



Cherry Only





Fir Only



Cherry & Mahogany

Note: The selections shown here are grain choices and each is available in one of four stains shown on the back cover.



# Signative Server Natural Fiberglass Grains The beauty of natural wood, improved.



HGI's Signature Door Series features a patented grain technology process that authentically replicates any natural surface. The door process begins by hand, selecting the most desirable wood pieces which are then used to build a real wood door. A silicone casting accurately picks up the finest details of the wood grain which are transferred to the door mold using our Nickel Vapor Deposition Technology. The resulting mold is utilized to produce the fiberglass skin of each Signature Series door. The result is a breathtaking reproduction with random grain depths and all the natural characteristics of natural wood, but free from the warping, bowing, delamination and moisture issues that plague real wood doors. Born from real wood but vastly improved upon by state-of-the-art technology. The best of both worlds: HGI Signature Series Doors.









Hvailable Stains

Colonial Oak Stain Shown on Oak Grain

Mahogany Stain shown on Mahogany Grain

Cherry Stain shown on Cherry Grain

Harvest Gold Stain shown on Cherry Grain









Exclusive Adjustable Frame









# Signature Serves Specialty Doors



2 Panel Archtop Plank Cherry Grain/Cherry Stain



Craftsman door & sidelites shown with Topaz glass.









Available Craftsman Glass Styles









Note: Dentil Shelf optional on all Craftsman doors.



( )



SSCRTPZ-53







SSCRCL-53



# Specialty Doors 2 Panel Designs available in Cherry Grain Nouveau Mimosa Heirlooms Radiant Hues



Cadence













3 Panel Designs in Cherry or Mahogany Grain
Solid 3 Panel Cadence Heirlooms Radiant Hues



3 Panel door shown with Heirlooms glass design.

SS3PCH-54 SS3PMAH-54

SS3PCDCH-54 SS3PCDMAH-54

SS3PHMCH-54 SS3PHMMAH-54

SS3PRACH-54 SS3PRAMAH-54

8 Panel Center Hrch ~ Cherry Grain















SS8HMCH-53



SS8PCH-53 Grace

3/4 Side Lites  $_\sim$  Cherry Grain



SSFMM-48SLCH-53

\000

Heirlooms

SSFHM-48SLCH-53



SSFWSR-












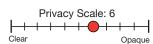


# Cadence

Clear bevel clusters combined with hammered and ripple glass lend a feel of old world antiquity to these brilliant doors.



Clear Bevel Cluster Hammered Glass Ripple Glass Patina Caming

















FCD48-14 SS3PCD48-51 (C,M)

FCD-4 SSFCD-48 (C,M,O)

FCDSL-29 SSFCDSL-48 (C,M,O)

FOCD-9


SOCD-16

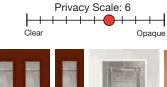


# Nouveau

Your magnificent new entrance begins with a stunning floral motif accented with clear cluster bevels, then offset with the graceful privacy of glue chip glass.

Glue Chip Glass Clear Cluster Bevels Clear Bevels Patina, Nickel or **Brass Caming** 

























FNO848-17 FNO48SL-30 FNO48-14 SSFNO48SL-51 SS3PNO48-51 (C,M) (C,M)

NNO-11

SNO-7 SSSNO-46 (C,M,O)

SNOSL-27 SSSNOSL-46 (C,M,O)

FNO-4 SSFNO-48 (C,M,O) FNOSL-28 SSFNOSL-48 (C,M,O)

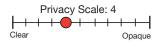
SONO-16

FONO-9

SS: Signature Series C=Cherry, O=Oak, M=Mahogany

### Mimosa

Elegant swirls of beveled glass combined with classic brass or satin nickel caming, creates a tasteful statement for the discriminating homeowner. The Mimosa family of glass offers beautiful glass textures accented by shimmering, decorative bevels, while maintaing the utmost privacy.









**Beveled Glass** Brass or Satin Nickel Caming







FMM48SL-31 SSFMM48SL-51 (C,M)



FMM-2 SSFMM-48 (C,O,M)



FMMSL-27 SSFMMSL-48 (C,O,M)



SMM-6\* SSSMM-46\* (C,O,M)



M-6\* SMMSL-26\* IM-46\* SSSMMSL-46\* O,M) (C,O,M) \*Available in Nickel Only



Graceful intertwining circles of beveled glass offset with rectangular arctic glass panels create a distinct combination and a magnificent entrance for any home.

Clear Bevels Renaissance Glass Arctic Glass Patina Caming



Privacy Scale: 6 Opaque



SS: Signature Series C=Cherry, O=Oak, M=Mahogany



FPAR-5 SSFPAR-48 (C,O,M)



FPARSL-29 SSFPARSL-48 (C,O,M)



FPAR48-14 SS3PPAR48-51



FPAR48SL-31 SSFPAR48SL-51



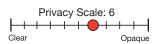


FPARSL-25 SSPARSL-46 (C,O,M)



## Heirlooms

The Heirlooms series combines exquisite clusters of clear glass bevels. Each is surrounded by a combination of glue chip and granite glass offset with satin nickel or brass caming for timeless beauty and priceless privacy.



Glue Chip Glass Granite Glass Satin Nickel or Brass Caming











SHMSL-26 SSSHMSL-46 (C,O,M)





FHMSL-28 SSFHMSL-48 (C,O,M)





FHM48-12 FHM48SL-31 SS3PHM48-51 SSFHM48SL-51 (C,M) (C,M)



SWHM-1



FOHM-9 \* Available in Satin Nickel only.



A classic design of gray and clear water glass complimented with clear bevels adds a distinctive look to any entryway.







SWSR-6 SSSWSR-46 (C,O,M)



SWSRSL-26 SSSWSRSL-46 (C,O,M)



FWSR-2 SSFWSR-48 (C,O,M)



FWSRSL-27 SSFWSRSL-48 (C,O,M)



S836WSR-10



FWSR48-12 SS3PWSR48-51 (C,M)

FWSR48SL-30 SSFWSR48SL-51 (C,M)

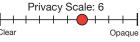
SOWSR-16



# Radiant Hues

A beautiful way to illuminate your entryway and greet friends while retaining privacy.

> Clear Bevels Gray Renaissance Glass Clear Renaissance Glass Nickel Caming







SRASL-27 SRA-6 SSSRA-46 SSSRASL-46 (C,O,M) (C,O,M)






SS3PRA48-51 (C,M)



FRA48SL-31 SSFRA48SL-51 (C,M)

# Majestic Elegance

Dress your entranceway with the perfect balance of light, sophistication and privacy and turn the first impression of your home into a lasting impression.





Glue Chip Glass Clear Bevels Patina or Brass Caming



SME-7 SSSME-46 (C,O,M)



FME-3 SSFME-49 (C,O,M)





FMESL-28 SMESL-27 SSFMESL-49 SSSMESL-46 (C,O,M)(C,O,M)




SS: Signature Series C=Cherry, O=Oak, M=Mahogany

NME-11



### Madison

A simple design inspired by nature is the hallmark of the Madison glass. The beautiful geometric design casts intricate patterns of sunlight into your home and creates a uniquely contemporary entrance.



Nickel-Vein Wrought Iron Micro-Cubed Glass





FMADSL-29 SSFMADSL-49 (C,O,M)

FMAD48-14 SS3PMAD48-51 (C,M)

FMAD48SL-30 SSFMAD48SL-51 (C,M)

# Veranda

Enhance the style of any home with the Old World beauty of this decorative, wrought ironinspired design. The scrollwork is hinged to a metal frame, making it easy to open and clean. Energy efficient Low-E micro granite glass provides additional privacy.













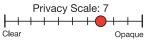
SS: Signature Series C=Cherry, O=Oak, M=Mahogany



### Grace

A glistening combination of nature-inspired bevels and nickel caming accents the multiple styles of glass present in this exquisite design.

Nickel Caming Granite Glass Micro-Cubed Glass Micro-Granite Glass Clear Bevels





















FGRC48-12 FGRC48SL-30 SS3PGRC48-52 (C,M) FGRC48SL-52 (C,M) (C,M)

# Manhattan

Timeless beveled glass panels paired with shimmering brass caming make the Manhattan series the perfect welcome statement for any home.



Clear Beveled Glass Brass Caming













SS: Signature Series C=Cherry, O=Oak, M=Mahogany

Classic patina caming surrounds the rich textured privacy of micro granite and reed glass. Reflective bevels add an exquisite finishing touch.





Bronze Soft Wave Glass Clear Glass Bevels Micro Granite Glass Thin Reed Glass





Note: Glass shown above varies slightly from standard size available. Please refer to the images at right for available glass.


# Entropy

Entropy comes from the Greek "to turn" - a fitting name for the beautiful circular patterns that comprise this eclectic design. Black chrome caming and multiple glass patterns combine with shimmering bevels to create a radiant welcome for your guests.



FENTSL (L)-29 SSFENTSL-(L)48 (C,O,M)





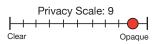
Privacy Scale: 5

Clear Glass Bevels Clear Renaissance Glass Glacier Glass Granite Glass



### Private Lites

The Private Lites Series features two glass styles from which to choose: Textured Rainglass or Micro Granite. Either choice will add beauty to any door, interior or exterior, while affording the ultimate privacy.



Doors are shown with Textured Rainglass. All styles listed below are available in Textured Rainglass. Styles denoted with \* are also available in Micro Granite.







Micro Granite



SWPL-1\*



NPL-11



S836PL-10\*



FPL-2\* SSFPL49\* (C,O,M)



FPLSL-27\* SSFPLSL-49\* (C,O,M)



FPL48-14\* FPL48SL-31\* SS3PPL48-52\* SSFPL48SL-52\* (C,M) (C,M)



SPL-6\* SSSPL-47\* (C,O,M)

SPLSL-26\* SSSPLSL-47\* (C,O,M)



# Basting Impressions

Floral patterns create privacy and a beautiful diffusion of light. This molded glass option offers a great design feature to any special door opening with grace and style.



FLI-4 SSFLI-49 (C,O,M)



SWLI-1



SLISL-27 SSSLISL-47 (C,O,M)



S836LI-10



SLI-7 SSSLI-47 (C,O,M)



FLISL-28 SSFLISL-49 (C,O,M)



Glass Bevels Clear Renaissance Glass Streamed Glass Iced Granite Glass

Privacy Scale: 7

Clear Opaque

Olive Soft Wave Glass Pale Amber Soft Wave Glass Small Hammered Glass Thin Reed Glass

# Greenfield

Elegant oil-rubbed bronze caming surround geometric shapes of color and texture resulting in a architectural design reminiscent of Frank Lloyd Wright.





FGRN-4 SSFGRN-50 (C,O,M)





FGRNSL-29 FGRN48-12 SSFGRNSL-50 SS3PGRN48-51 (C,O,M) (C,M)



FGRN48SL-30 SSFGRN48SL-51 (C,M)



FGRN848-17





SS: Signature Series C=Cherry, O=Oak, M=Mahogany

# Expressions

A classical influence expressed in a flow of beauty and texture as the patterns of the past combine with contemporary design.



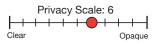
FEX-3 SSFEX-50 (C,O,M)



FEXSL-29 SSFEXSL-50 (C,O,M)



Clear Bevels **Granite Bevels** Gray Renaissance Glass Satin Nickel Caming



Classic patina caming surrounds the rich textured privacy of micro granite and reed glass. Reflective bevels add an exquisite finishing touch.





Bronze Soft Wave Glass Clear Glass Bevels Micro Granite Glass Thin Reed Glass






Note: Glass shown above varies slightly from standard size available. Please refer to the images at right for available glass.

# Entropy

Entropy comes from the Greek "to turn" - a fitting name for the beautiful circular patterns that comprise this eclectic design. Black chrome caming and multiple glass patterns combine with shimmering bevels to create a radiant welcome for your guests.





Privacy Scale: 5

Clear Glass Bevels Clear Renaissance Glass Glacier Glass Granite Glass

SS: Signature Series C=Cherry, O=Oak, M=Mahogany

# Savannah Patio Door Systems

Savannah Patio Doors are constructed to allow for one operational door hinged off of one fixed door panel. All units include a high quality screen for ventilation. The Savannah has been downsized slightly for easy replacement of standard size sliding doors or it can now be ordered to replace full-size 6' door units. All Savanah units are constructed using our heavy 22 gauge door and carry the exclusive Lifetime & Beyond Warranty. Savannah Patio Doors are available in woodgrain steel only.

Heavy-Duty Reinforced Screen (Available in White or Almond)



Brass Deadbolt & Leverset (Available in Antique Brass)



The X-Sill offers a non-conductive high seal adjustable sill in a composite material that is guaranteed for life.



PDFRLB15-18

Savannah Patio Doors are available in ANY full view glass style!





















PDFMM-18





FRLB-5 SSFRLB-50 (C,O,M)



FRLBSL-28 SSFRLBSL-50 (C,O,M)



S836RLB-10

## Blinds

Blinds built right in-between the clear insulated glass let you control light and privacy with ease while forever eliminating dust and damage. Perfect for entry doors, sidelites and Savannah patio doors, where decorative glass is not required.







\*Available in manual tilt/raise & lower configuration.





SRLBSL-27 SSSRLBSL-47 (C,O,M)



SRLB9Lit-8 SSSRLB9Lit-47 (C,O,M)





SS: Signature Series C=Cherry, O=Oak, M=Mahogany

#### French Doors

Double doors, or "French Doors" as they are called, offer the opportunity for full access to your home or business. Very helpful for the occasional furniture move and a wonderful way to bring in lots of light or decorative glass accents. Double doors are available with hardware on the primary active door or both the active and secondary door as an option. Double doors are equipped with a state of the art astragal that has a weather close out that travels up and down with the internal head and foot bolts. For a classic look consider a HGI french door set available in all door styles, color and stain options.



Easy to operate bolts that secure the secondary door top and bottom





Close out seal travels with slide bolts to ensure a good seal without the usual wear and tear.



## American Home Series

To let the sun shine through, choose clear glass for these traditional door styles. For privacy, many American Home style doors may be available as a Privacy Lite (Textured Rainglass or Double Glue Chip glass). Please contact your HGI Inside Sales Representative for availability and pricing.























with external high performance grids. All glass units are tempered safety glass with warm edge spacer systems. performance thermal composite material guaranteed not

































F448SL-32 SSF448SL-55 (C,M)





FPRAINTSL-33X SSSFPRAINTSL-55 (C,O,M)

22

## \*\*\*Exclusive Features

# **CLADWRAP®**

Machine-formed Aluminum Cladding System for ALL Home Guard Entry System Doors



CLADWRAP\* is a factory-formed, pre-fit cladding system that provides a beautiful, protective coating for the door jamb and brickmold. Available in both coordinating and complimentary colors, our unique cladding system offers:

- Jamb Protectection
- Lasting Beauty
- Freedom from Maintenance
- Textured Finish

Available in 20 Quality Edge™ colors of vinyl clad aluminum.

Please refer to page 20 for our complete color palette.

#### BURGLAR GUARD HOME VIEWER



- Photos & Video Record to SD Card. (Included)
- · Photos Stored as JPG files.
- Various Ring Tones
- Video Stored as MP4 files.
- 3.5" LCD Screen
- Picture Time Stamp
- · Volume Control
- Volume Control
- Uses 4 AA Batteries
- Infrared Camera for low light situations.
- (A) LCD Unit mounts on door interior.
- (B) Exterior view of camera and door bell.
- (C) Mini SD Memory Card & Adapter

Due to manufacturing design, inside viewer mounts ~ 9/16" off-center.

# ImberFrame®

Hand Finished Composite
Jambs & Brickmold

Hand Stained To Match All Home Guard® Door Stains

Completely Maintenance & Worry-Free

Will Not Wick Water

Will Not Warp, Rot or Mold

100% Composite Material

Available for Single Doors, Double Doors & Single Doors With Sidelites



Home Guard® is proud to offer TimberFrame® Jambs and Brickmolds. These beautiful, hand-stained jambs and brickmolds are the perfect compliment to the Ironwood® collection of Stained Steel Entry Doors as well as the Village Wood and Mountain Lake Fiberglass collections.

TimberFrame® jambs and brickmold are stained to match Ironwood® doors and all are protected with a GuardCoat coating for years of lasting and durable beauty. Add the look and beauty of wood to your home's entrance with the added strength and security of steel... but with none of the headaches.

#### **BURGLAR GUARD STRIKE**



The Burglar Guard is an innovative HGI exclusive feature that transforms a standard wood door jamb into a high security entryway. The Burglar Guard replaces the entire strike portion of the jamb with two walls of heavy steel for the ultimate protection against forced entry. The Burglar Guard also has two 2-way jamb adjusters to create the perfect margin between the door and the jamb which are accessible simply by removing the strike plates. The strike plates are also adjustable in and out to offer the correct point of insertion for both the deadbolt and the latch.

- 2-Way Jamb Adjuster
- · Adjusts latch for both deadbolt & strike
- Allows for perfect weatherstrip compression
- Allows door to close and latch at exactly the right point
- Virtually eliminates kick-in
- Available on single doors only



#### Color and Stain Options

HGI is proud to introduce our new line of exclusive color and stain options that span our entire line of entry doors, windows and frames.

Utilizing our exclusive CladWrap system, it is now possible to coordinate doors, windows and frames with perfectly matching or complimenting colors.

Most Home Guard steel and fiberglass entry doors are available in both a smooth surface or with an optional embossed woodgrain for the ultimate wood look finish. All steel doors are zinc-galvinized, primed and painted with a baked-on, high quality exterior paint. Of course, all HGI doors come with our exclusive seven year finish warranty.





### 7 Year Finish Warranty

The wood grain embossed doors can be also be stained with one of our seven hand-rubbed finishes and sealed with Home Guard's exclusive GuardCoat.® Choose from one of the beautiful stains below or combine solid color on one side and stain on the other. Whichever you choose, your finish is backed by our exclusive 7 Year Finish Warranty.







Colors shown are reproduced by the lithographic process and may vary from actual colors.

Harvest

Gold

Mahogany

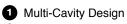




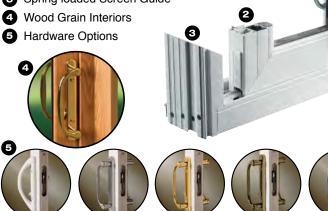
#### **Premium Sliding Patio Doors**

Whether to the backyard or the pool, an Innovations Premium Sliding Patio Door allows you to connect to your surroundings. Available in standard and custom sizes, the Innovations Sliding Patio Door features many unique options to deliver the ultimate in operation and performance.

- Uncompromised style
- Traditional interior millwork panel design
- · Contemporary styled Multi-Point handle
- 5', 6', 9', 12' and custom sizes
- Three premium wood-grain interiors
- Select hardware finish options
- · Unsurpassed performance
- Innergy Composite Ball Bearing Roller System
- Metal reinforced panels
- Triple weather-stripping minimizes air infiltration
- High performance sill eliminates water penetration
- · Heavy duty extruded screen with spring loaded guides



- 2 Reinforced Panels
- 3 Spring loaded Screen Guide



# SCHLAGE



**Camelot Keyless** Handleset in Satin Nickel (619)



Plymouth Handleset

w/Knob

in Brass (605)







**Available Finishes** 

Satin Nickel (619)

Aged Bronze (716)



Brass (605)

**Accent Lever** in Satin Nickel (619)

Antique Brass (609)



Camelot Handleset w/Knob in Aged Bronze (716)





Georgian Combo in Antique Brass (609)

#### by SCHLAGE



Brass (605)



Byron Knob Brass (605)

#### **AVAILABLE FINISHES**

	STYLE	TYPE	Bright Brass	Antique Brass	Antique Nickel	Satin Nickel	Aged Bronze	Lifetime Finish	Smart Key®
SCHLAGE	Plymouth	Handle	•			•	•	•	
	Camelot	Handle	•			•	•	•	
	Camelot	Keyless	•			•	•	•	
	Georgian	Combo	•	•		•	•	•	
	Accent	Lever	•			•	•	•	
	Plymouth	Combo	•			•	•	•	
DEXTER	Byron	Combo	•						
	Paris	Handle	•			•			
KWIKSET	Chelsea	Handle	•	•	•	•			•
	Hancock	Combo	•	•	•	•			•
	Lido	Lever	•	•	•	•			•
	Delta	Lever	•	•	•				•



#### **KWIKSET**

Paris Handleset w/ Knob Brass (605)



**DRILL RESISTANT • BUMPGUARD KEY IT YOURSELF** 

> SMARTKEY™ is available in the four styles shown below.



Hancock Smart Key (Antique Brass)



785 Double Cylinder (Bright Brass)



Chelsea (Satin Nickel)



Lido (Satin Nickel)



### Specialty Hardware Options



Standard Brass Knocker



Satin Nickel Knocker w/Peep Sight



Standard Brass Knocker w/ Peep Sight



Mail Slot Opening Size: 1-1/2" X 7-1/2"




Magazine Slot Opening Size: 2-1/4" X 11"



Wide Angle Peep Sight



Spring Hinge



Kickplate

Home Guard® offers a number of hardware choices to add the finishing touches of beauty and functionality to your door. Optional door knockers, mail and magazine slots, kickplates and spring hinges are available for added security, utility and beauty. See your Home Guard® representative for a full selection of options and available finishes.

Medium: Up to 40 lbs

#### Freedom Aluminum Petdoor

Pets crave freedom.

This door gives your pet all the freedom he needs. This solid aluminum frame installs easily and the soft, transparent single flap provides a tight weather seal. The Freedom Aluminum door includes a locking panel that gives you the power to control when your pets can use the door.

#### PRODUCT FEATURES

- · Solid aluminum construction
- · Locking panel
- · Color: White
- · Transparent single flap for weather-tight seal
- · Easy do-it-yourself installation
- Fits doors from 3/8" to 2" thick



Large: Up to 100 lbs





#### OLD WORLD CRAFTSMANSHIP MEETS MODERN TECHNOLOGY

HOME GUARD Industries' modern, 170,000 sq. ft. manufacturing facility is located on 22 acres right in the heart of the small community of Grabill, Indiana. Grabill is a quaint town of 900 residents, supported by antique and custom cabinet shops. The surrounding area has been farmed by generations of Amish families, well known for their detail and craftsmanship. The Grabill location provides HOME GUARD with the perfect atmosphere to produce custom window and door products with uncompromising efficiency, speed and quality.

More High Quality Products from

#### **HOME GUARD** Industries, Inc.







**SECURITY STORM DOORS** 



FIBERGLASS ENTRY SYSTEMS



**ULTRA-VIEW STORM DOORS** 

#### www.home-guard.net



**DOORS & WINDOWS** 

(800) 525-1885



© 2016 HOME GUARD® Industries, Inc. • 13101 South Main St. • Grabill, IN 46741